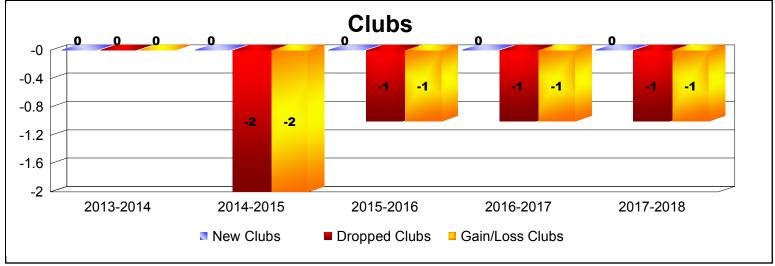
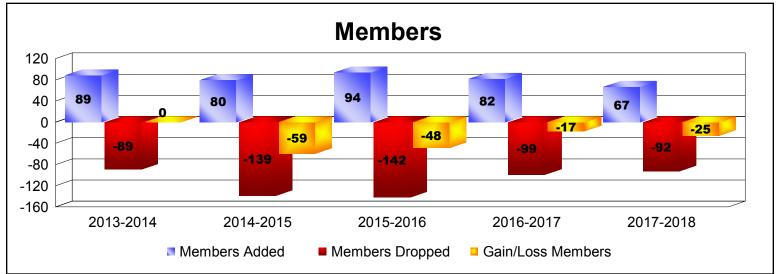
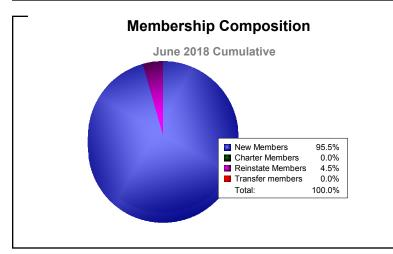
District 28 T

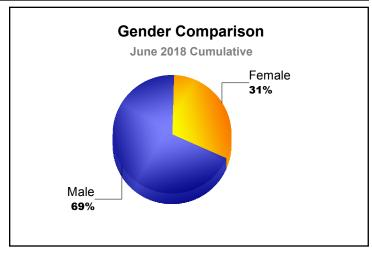
As of June 2018 Cumulative

Year	New Clubs	Dropped Clubs	Gain/ Loss Clubs	New Members	Charter Members	Reinstate Members	Transfer Members	Total Member Added	Total Members Dropped	Gain/ Loss Members
2013-2014	0	0	0	77	0	8	4	89	-89	0
2014-2015	0	-2	-2	77	0	3	0	80	-139	-59
2015-2016	0	-1	-1	93	0	1	0	94	-142	-48
2016-2017	0	-1	-1	75	0	7	0	82	-99	-17
2017-2018	0	-1	-1	64	0	3	0	67	-92	-25
Average	0	-1	-1	77	0	4	1	82	-112	-30









MBR0065 Page 1 of 1 8/27/2018 9:27:17AM